





2020 Malampa Education Key Indicators

The Ministry of Education and Training has been working along with schools and provinces to improve the quality of the data available. The data applies to private and government schools.

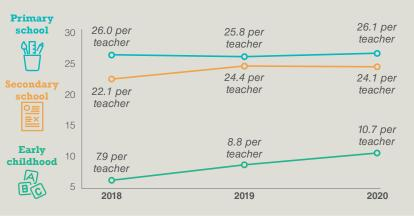


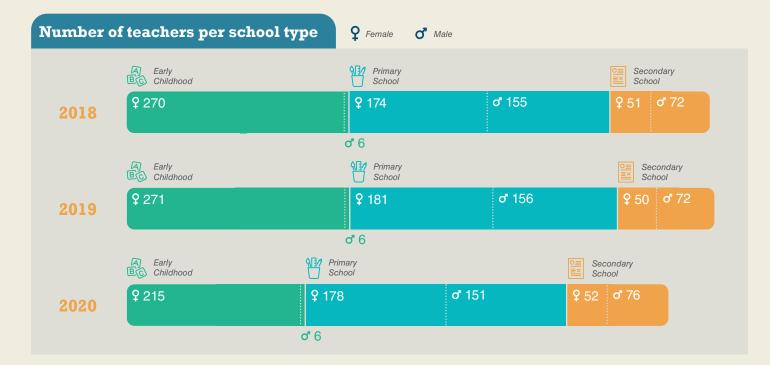
Student teacher ratio per school type



*The student teacher ratio in early childhood is prescribed by the Early Childhood Care & Education Policy of 2017. The student teacher ratios in primary and secondary schools ratios are prescribed by the Education Regulation Order No.44 of 2005.

Actual student teacher ratio per school type





Grant allocations in 2020

92% 8% contributions from the contributions from Government of Vanuatu the donor partners **Primary Early** Secondary A School School Childhood EC 135,261,000 VT 76,034,480 VT 17,658,840 VT

The Government of Vanuatu only pays grants for registered Government and non-Government assisted schools. Non-Government (private) schools are excluded. In Early Childhood centres, grants are only paid for 4 and 5-year-old students.

Annual grant in 2020 per student





Ministry of Education & Training Government of Vanuatu

